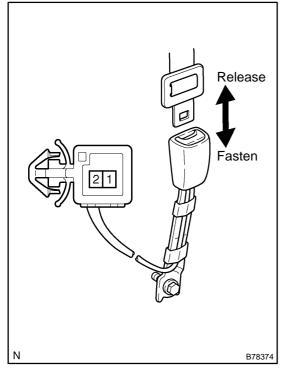
INSPECTION

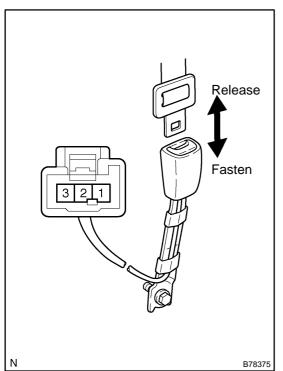


- 1. Driver side: INSPECT FRONT SEAT INNER BELT ASSY
- (a) Measure the resistance between the terminals of the buckle switch.

Standard:

Tester Condition	Condition	Specified Condition
1 – 2	Fasten seat belt	1 M Ω or higher
1 – 2	Release seat belt	Below 1 Ω

If the result is not as specified, replace the inner belt assy.



2. Passenger side:

INSPECT FRONT SEAT INNER BELT ASSY

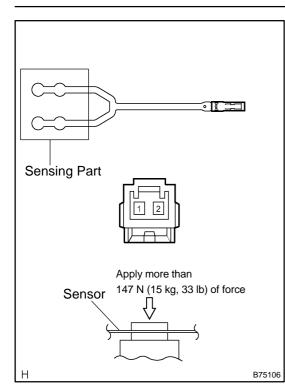
(a) Measure the resistance between the terminals of the buckle switch.

Standard:

Tester Condition	Condition	Specified Condition
1 – 2	Fasten seat belt	1 M Ω or higher
1 – 2	Release seat belt	Below 1 Ω

If the result is not as specified, replace the inner belt assy.

610JB-01



3.

INSPECT OCCUPANT DETECTION SENSOR

(a) Measure the resistance between the terminals. **Standard:**

Tester Condition	Condition	Specified Condition
1 – 2	Apply more than 147 N (15 kg, 33 lb) to occupant detection sensor	Below 1 Ω
1 – 2	Free	1 M Ω or higher

If the result is not as specified, replace the seat cushion pad.