05-2257

NO ANSWER-BACK (HAZARD WARNING LAMP AND WIRELESS DOOR LOCK BUZZER)

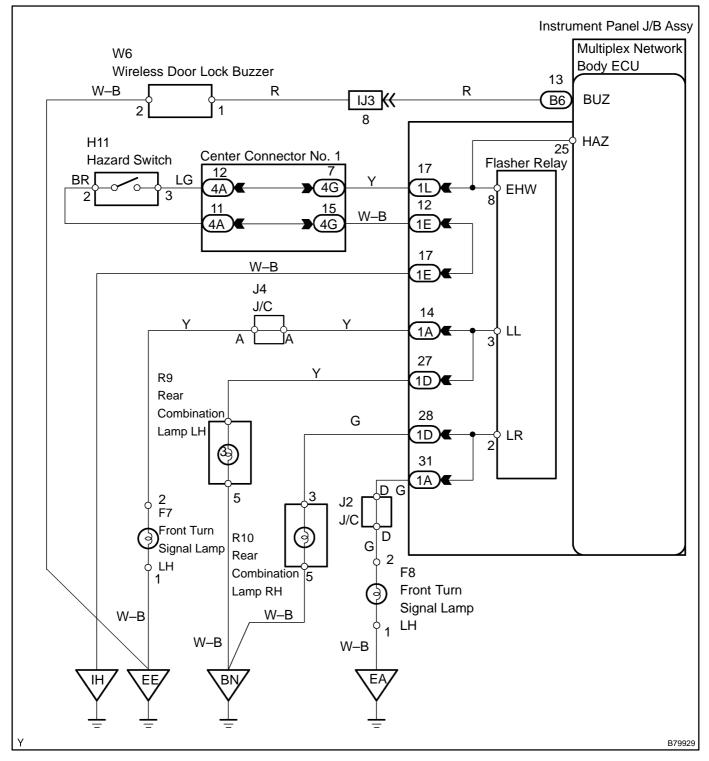
CIRCUIT DESCRIPTION

In some cases, wireless control functions are normal but the hazard warning lamp and wireless door lock buzzer answer–back functions are not. In such cases, the multiplex network body ECU's hazard warning lamp and wireless door lock buzzer signal outputs may be malfunctioning.

NOTICE:

Troubleshooting should be started after confirming that the answer-back function has been switched ON.

WIRING DIAGRAM




INSPECTION PROCEDURE

1 CHECK WIRELESS DOOR LOCK CONTROL FUNCTIONS

(a) Check the wireless door lock functions by operating the transmitter switch. **Result:**

Result	Proceed To	
Wireless door lock functions but hazard warning lamp answer-back does not occur.	A	
Wireless door lock functions but wireless door lock buzzer answer-back does not occur.		
Wireless door lock functions but hazard warning lamp answer–back and wireless door lock buzzer answer–back C do not occur. C		





2

PERFORM ACTIVE TEST USING HAND-HELD TESTER

(a) Select the ACTIVE TEST, use the hand-held tester to generate a control command, and then check that the hazard lamps flash.

OK: Signal flasher relay turns ON/OFF.

Item	Test Detail	Diagnostic Note	
HAZARD	Turn signal flasher relay ON/OFF	-	
NG Go to step 3			

```
OK
```

REPLACE INSTRUMENT PANEL JUNCTION BLOCK ASSY

3 CHECK HAZARD WARING LAMPS

(a) Check that the hazard warning lamps flash continuously when the hazard warning signal switch is pressed.


OK: Hazard warning lamps flash continuously.

NG > Go to LIGHTING SYSTEM (See page 05–1659)

OK

REPLACE INSTRUMENT PANEL JUNCTION BLOCK ASSY

4 INSPECT WIRELESS DOOR LOCK BUZZER



(a) Measure the buzzer resistance. **NOTICE:**

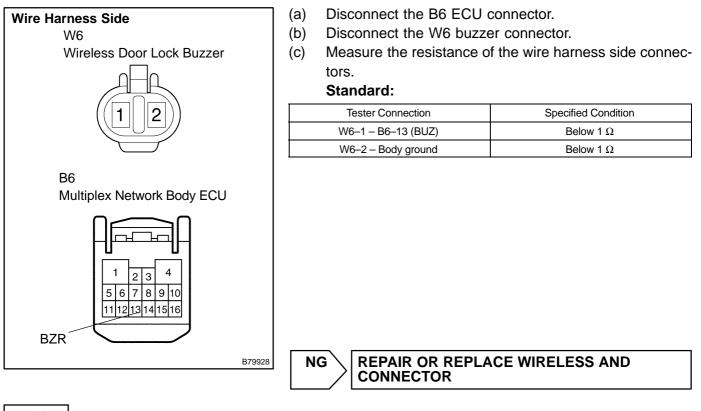
- The buzzer circuit is built into the body ECU, not into buzzer itself.
- When battery voltage is directly applied to the buzzer, the buzzer does not sound.
 - (1) Measure the resistance between the terminals of the buzzer.

Standard:

Tester Connection	Specified Condition	
1-2	Approx. 1 kΩ	
NG REPLACE WIRELESS DOOR LOCK BUZZER		

OK

5 CHECK WIRE HARNESS (WIRELESS DOOR LOCK BUZZER – MULTIPLEX NET-WORK BODY ECU)



OK

REPLACE INSTRUMENT PANEL JUNCTION BLOCK ASSY