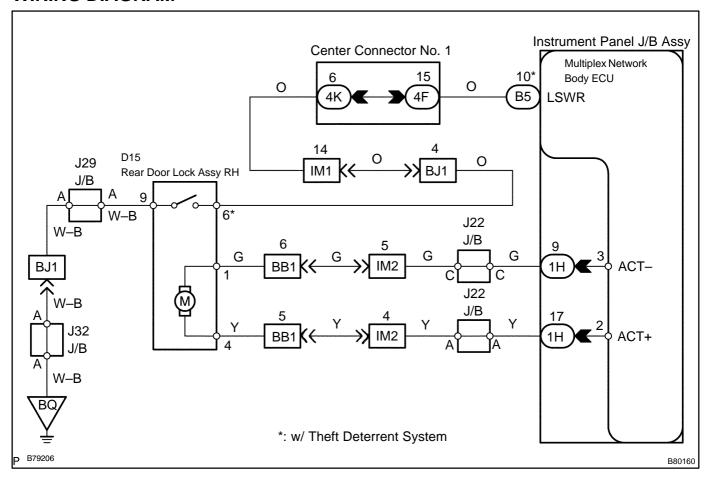
ONLY REAR RH DOOR LOCK/UNLOCK FUNCTIONS DO NOT OPERATE

CIRCUIT DESCRIPTION

The instrument panel J/B assy (multiplex network body ECU) receives lock/unlock switch signals and activates the door lock motor according to the signals.

WIRING DIAGRAM



Author: Date: 2279

INSPECTION PROCEDURE

1 PERFORM ACTIVE TEST USING HAND-HELD TESTER

(a) Select the ACTIVE TEST, use the hand-held tester to generate a control command, and then check that the power door lock operates.

Multiplex network body ECU (Driver door ECU):

Item	Test Details	Diagnostic Note
DOOR LOCK	Operate door lock motor for all doors LOCK/UNLOCK	All doors are closed

OK: Door can lock/unlock.

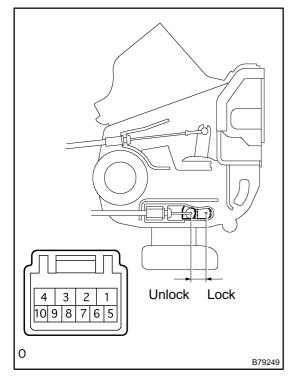
NG Go to step 2 (w/ THEFT DETERRENT SYSTEM)

NG Go to step 3 (w/o THEFT DETERRENT SYSTEM)

OK

REPLACE INSTRUMENT PANEL JUNCTION BLOCK ASSY (MULTIPLEX NETWORK BODY ECU)

2 INSPECT REAR DOOR LOCK ASSY RH (POSITION SWITCH)



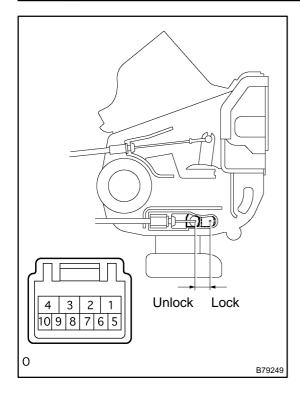
(a) Measure the resistance of the position switch. **Standard:**

Tester Connection	Switch Condition	Specified Condition
6 – 9	Lock	10 k Ω or higher
6 – 9	Unlock	Below 1 Ω

NG REPLACE REAR DOOR LOCK ASSY RH

OK

3 INSPECT REAR DOOR LOCK ASSY RH (DOOR LOCK MOTOR)



(a) Apply battery voltage to the door lock and check operation of the door lock motor.

OK:

Measurement Condition	Specified Condition	
Battery positive (+) → Terminal 4 Battery negative (-) → Terminal 1	Lock	
Battery positive (+) → Terminal 1 Battery negative (-) → Terminal 4	Unlock	

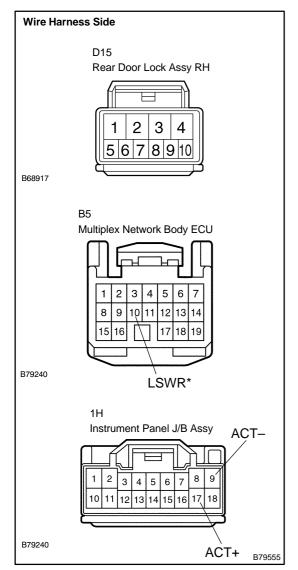
NG)

REPLACE REAR DOOR LOCK ASSY RH

OK

Author: Date: 2281

4 CHECK WIRE HARNESS (REAR DOOR LOCK ASSY RH – MULTIPLEX NETWORK BODY ECU, INSTRUMENT PANEL J/B ASSY AND BODY GROUND)



- (a) Disconnect the D15 lock, B5 ECU and 1H J/B connectors.
- (b) Measure the resistance of the wire harness side connectors.

Standard:

Tester Connection	Specified Condition
D15-4 - 1H-17 (ACT+)	Below 1 Ω
D15-1 - 1H-9 (ACT-)	Below 1 Ω
D15-6 - B5-10 (LSWR*)	Below 1 Ω
D15–9 – Body ground	Below 1 Ω

^{*:} w/ Theft deterrent system

NG REPAIR OR REPLACE HARNESS AND CONNECTOR

ОК

REPLACE INSTRUMENT PANEL JUNCTION BLOCK ASSY (MULTIPLEX NETWORK BODY ECU)

2004 Prius - Preliminary Release (RM1075U)

Author: Date: 2282