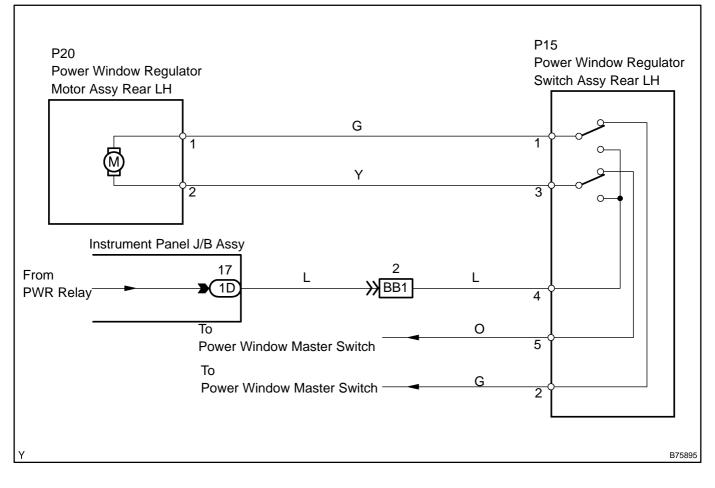
MANUAL UP/DOWN FUNCTION DOES NOT OPERATE ON REAR LH SIDE ONLY

CIRCUIT DESCRIPTION

If the rear LH side manual UP/DOWN function does not operate, a malfunction may be present in the power window regulator motor assembly rear LH, the power window regulator switch assembly rear LH or the wire harness.

WIRING DIAGRAM



1

INSPECTION PROCEDURE

CHECK POWER WINDOW REGULATOR SWITCH ASSY REAR LH (VOLTAGE)

Wire Harness Side P15 Power Window Regulator Switch Assy Rear LH



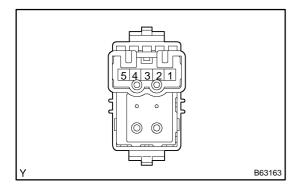
- (a) Disconnect the P15 regulator switch connector.
- (b) Turn the power switch ON (IG).
- (c) Measure the voltage of the wire harness side connector. **Standard:**

Tester Connection		Condition		Specified Condition		
P15–4 – Body ground		Power switch ON (IG)		10 to 14 V		
NG REPAIR OR REPLACE HARNESS AND CONNECTOR (INSTRUMENT PANEL J/B ASSY – POWER WINDOW REGULATOR SWITCH)						

OK

2 INSPECT POWER WINDOW REGULATOR SWITCH ASSY REAR LH (SWITCH OP-ERATION)

B62901



- (a) Remove the regulator switch.
- (b) Measure the resistance between the terminals of the connector when the switch is operated. Standard:

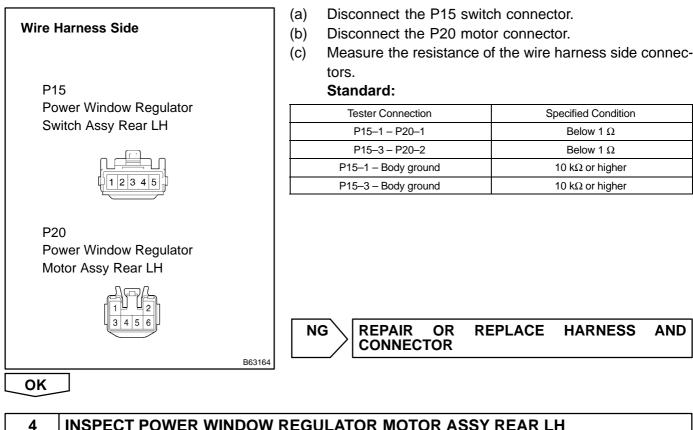
Tester Connection	Regulator Switch	Specified Condition	
1 – 2 3 – 4	UP	Below 1 Ω	
1-2 3-5	OFF	Below 1 Ω	
1 - 4 3 - 5	DOWN	Below 1 Ω	

NG REPLACE POWER WINDOW REGULATOR SWITCH ASSY

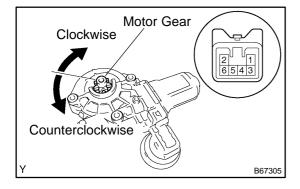
OK

3

CHECK WIRE HARNESS (POWER WINDOW REGULATOR SWITCH ASSY REAR LH – POWER WINDOW REGULATOR MOTOR ASSY REAR LH AND BODY **GROUND**)



INSPECT POWER WINDOW REGULATOR MOTOR ASSY REAR LH



- Remove the motor (see page 75–22). (a)
- (b) Apply battery voltage to connector terminals 1 and 2.
- (c) Check that the motor smoothly rotates.
- NOTICE:

Do not apply battery voltage to any terminals except terminals 1 and 2.

OK:

Terminal No.	Specified Condition				
Battery positive (+) \rightarrow 1 Battery negative (–) \rightarrow 2	Motor gear rotates clockwise				
Battery positive $(+) \rightarrow 2$ Battery negative $(-) \rightarrow 1$	Motor gear rotates counterclockwise				
NG REPLACE POWER WINDOW REGULATOR MO- TOR ASSY REAR LH					

OK

REPAIR OR REPLACE HARNESS AND CONNECTOR (POWER WINDOW REGULATOR MASTER SWITCH ASSY - POWER WINDOW REGULATOR SWITCH ASSY REAR LH)