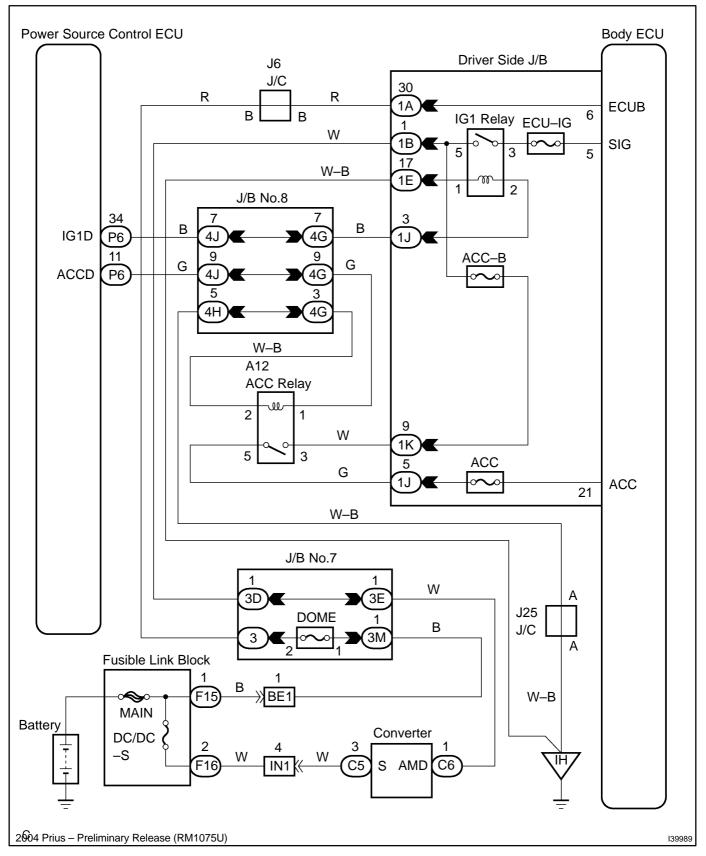
POWER SOURCE CIRCUIT

CIRCUIT DESCRIPTION

This circuit detects the state of the power switch and sends it to the multiplex network body ECU.

WIRING DIAGRAM



Author: Date:

1888

INSPECTION PROCEDURE

HINT:

Check if the ignition control ECU operation is normal before performing the following procedure.

1 READ VALUE OF HAND-HELD TESTER

- (a) Connect the hand-held tester to the DLC3.
- (b) Push the power switch ON (IG) and press the hand-held tester main switch on.
- (c) Select the items below in the DATA LIST, and read the displays on the hand-held tester.

B No.1/GW (Multiplex Network Body ECU):

Item	Measurement Item/ Display (Range)	Normal Condition	Diagnostic Note
ACC SW	ACC SW signal/ ON or OFF	ON: Power switch ON (ACC) OFF: Power switch OFF	-
IG SW	IG SW signal/ ON or OFF	ON: Power switch ON (IG) OFF: Power switch OFF	-

NG	Go to step 2
	·

ок

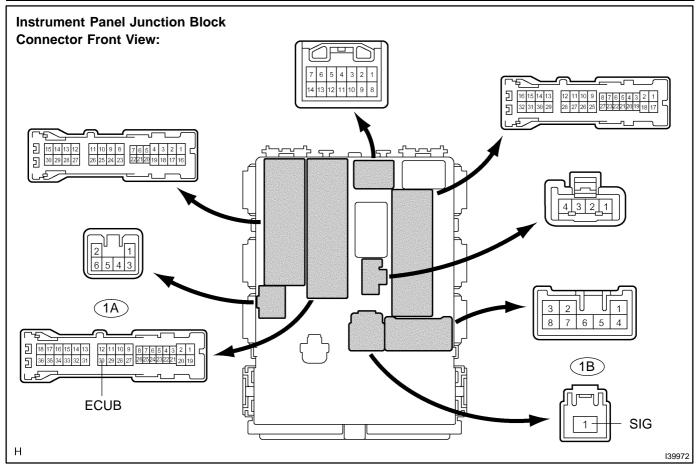
PROCEED TO NEXT CIRCUIT INSPECTION SHOWN IN PROBLEM SYMPTOMS TABLE (SEE PAGE 05–1677)

2004 Prius - Preliminary Release (RM1075U)

2 | CHECK HARNESS AND CONNECTOR(POWER SOURCE CIRCUIT)

(a) Measure the voltage according to the value(s) in the table below. **Standard:**

Tester connection	Condition	Specified condition
1A-30 – Body ground	Always	10 to 14 V
1B-1 - Body ground	Always	10 to 14 V



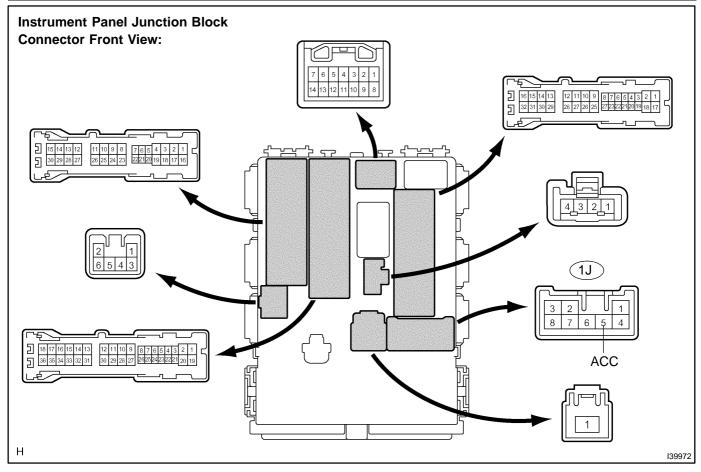
NG REPAIR OR REPLACE HARNESS OR CONNECTOR

OK

3 INSPECT INSTRUMENT PANEL JUNCTION BLOCK ASSY

(a) Measure the voltage according to the value(s) in the table below. **Standard:**

Tester connection	Condition	Specified condition
1J-5 – Body ground	Power switch ON (ACC)	10 to 14 V



NG Go to step 4

OK

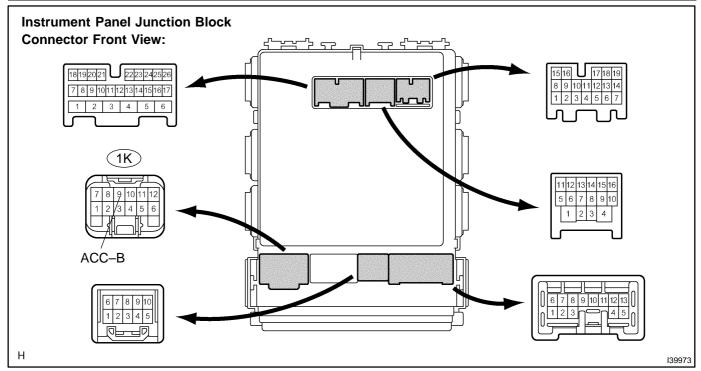
PROCEED TO NEXT CIRCUIT INSPECTION SHOWN IN PROBLEM SYMPTOMS TABLE (SEE PAGE 05–1677)

2004 Prius - Preliminary Release (RM1075U)

4 INSPECT INSTRUMENT PANEL JUNCTION BLOCK ASSY

(a) Measure the voltage according to the value(s) in the table below. **Standard:**

Tester connection	Condition	Specified condition
1K–9 – Body ground	Always	10 to 14 V



NG REPLACE INSTRUMENT PANEL JUNCTION BLOCK ASSY

OK

REPAIR OR REPLACE HARNESS OR CONNECTOR

2004 Prius - Preliminary Release (RM1075U)